POKÉMON LAYERED PAPER ART

Instructions:



Color each of the pictures.

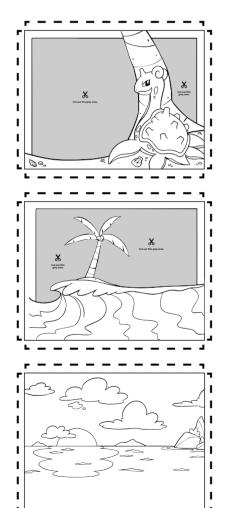


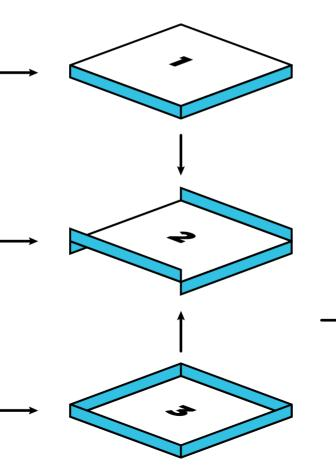
2

Carefully cut out each of the layers.



Stack the images together to create a completed scene.






(optional) You can use a bit of glue between each layer to create a permanent piece of art, and you can even add small pieces of cardboard between each layer to add depth

to your artwork.

4



Display your artwork.



©2022 Pokémon. ©1995-2022 Nintendo / Creatures Inc. / GAME FREAK inc. TM, ®, and character names are trademarks of Nintendo.

